

Project Address

Melgund Road, London N5

Client

MS

Proposed Ground Floor and First Floor Plan

Drawn

Checked

Approved DA

DA

Drawings to be read in conjunction with the relevant drawing and specification. Figured dimensions only. Dimensions should not be relied upon for the purposes of ordering material or placing sub-contractor orders. Third parties to take their own site measurements. Site boundaries are indicative only and are subject to confirmation with land registry. A party wall surveyor should be consulted to ascertain whether adjoining owners are notifiable. On planning drawings, all structural beams, openings, lintels and any other bearings are indicative and are subject to review from a structural engineer. All drawings are subject to onsite inspection.

Disclaimer

Drawing No 3PD - 01

09/11/2022

Revision

North

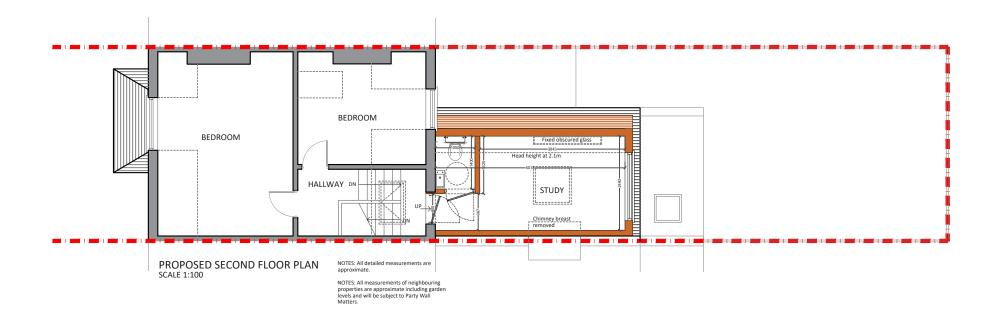


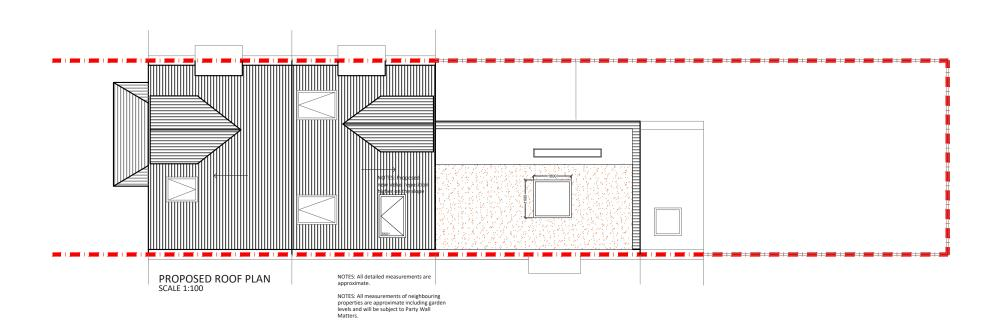
Date Issued

Notes



buildteam **Extension Specialists**





Project Address
Melgund Road, London N5

Weiguna Road, London N.

Client MS

Drawing TitleProposed Second Floor and Roof Floor Plan

Drawn

Checked DA

Approved DA

Disclaimer

Drawings to be read in conjunction with the relevant drawing and specification. Figured dimensions only. Dimensions should not be relied upon for the purposes of ordering material or placing sub-contractor orders. Third parties to take their own site measurements. Site boundaries are indicative only and are subject to confirmation with land registry. A party wall surveyor should be consulted to ascertain whether adjoining owners are notifiable. On planning drawings, all structural beams, openings, lintels and any other bearings are indicative and are subject to review from a structural engineer. All drawings are subject to onsite inspection.

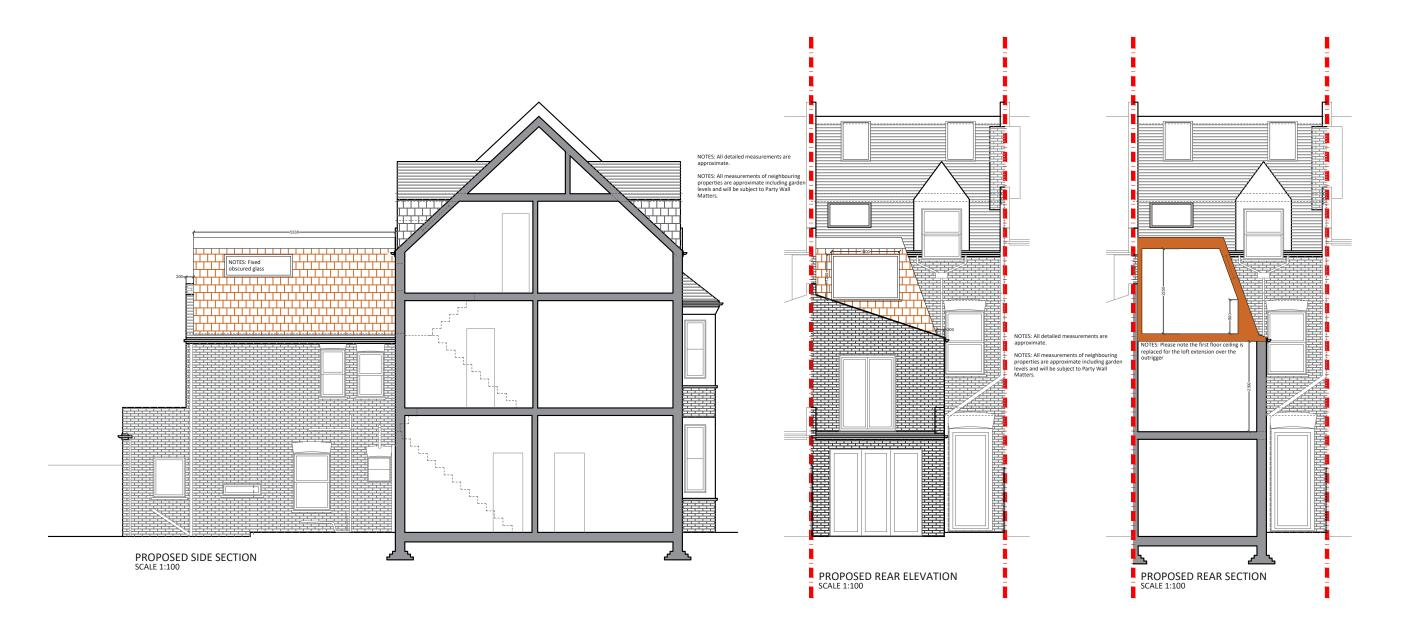
Drawing No 3PD - 02

Date Issued 09/11/2022

Notes

Meters at 1:100 - As 9 1 1 2 1 3 4 5 6 7 8 9 1 1 1





Project A Melgund		N5
Client		

Drawing TitleProposed Rear Elevation and Sections

Drawn

Checked DA

Approved DA

Disclaimer

Drawings to be read in conjunction with the relevant drawing and specification. Figured dimensions only. Dimensions should not be relied upon for the purposes of ordering material or placing sub-contractor orders. Third parties to take their own site measurements. Site boundaries are indicative only and are subject to confirmation with land registry. A party wall surveyor should be consulted to ascertain whether adjoining owners are notifiable. On planning drawings, all structural beams, openings, lintels and any other bearings are indicative and are subject to review from a structural engineer. All drawings are subject to onsite inspection.

Drawing No 3PD - 03			Revision			North				
Date Issued 09/11/2022										
0	1	2	3	4	5	6	7	Me 8	ters at 1:1	00 - A3 10
					Ĭ	<u> </u>		<u> </u>		

