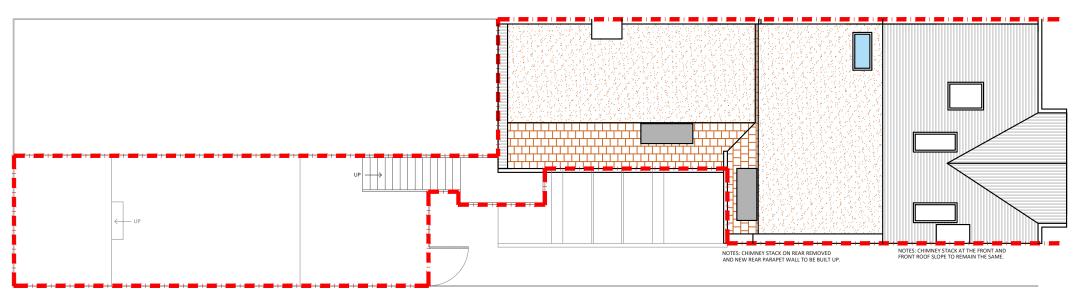


## PROPOSED LOFT PLAN



PROPOSED ROOF PLAN

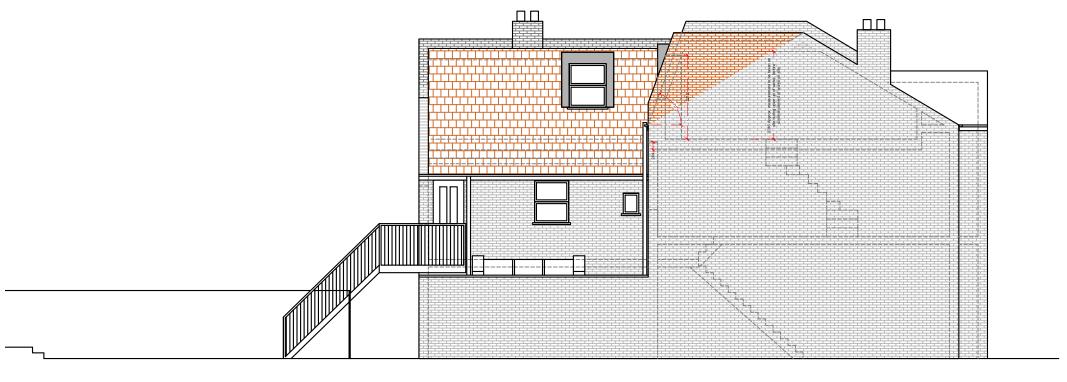
Project Address Cambray Road, London, SW12	<b>Drawn</b> JM	
Client S & T	Checked	
Drawing Title Proposed Loft And Floor Plan	Approved	

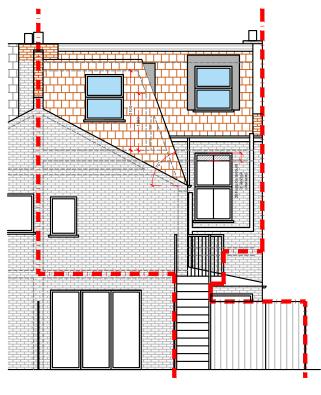
## Disclaimer

Drawings to be read in conjunction with the relevant drawing and specification. Figured dimensions only. Dimensions should not be relied upon for the purposes of ordering material or placing sub-contractor orders. Third parties to take their own site measurements. Site boundaries are indicative only and are subject to confirmation with land registry. A party wall surveyor should be consulted to ascertain whether adjoining owners are notifiable. On planning drawings, all structural beams, openings, lintels and any other bearings are indicative and are subject to review from a structural engineer. All drawings are subject to onsite inspection.

Drawing No SP - 01				Revision			North			
Date Issued				Notes						
								Me	eters at 1:1	 .00 - A3
0	1	2	3	4	5	6	7	8	9	10







PROPOSED SIDE ELEVATION

PROPOSED REAR ELEVATION

Project Address	<b>Drawn</b>
Cambray Road, London, SW12	JM
Client S & T	Checked

**Drawing Title**Proposed Elevations

**Disc** Drawi

**Approved** 

## Disclaimer

Drawings to be read in conjunction with the relevant drawing and specification. Figured dimensions only. Dimensions should not be relied upon for the purposes of ordering material or placing sub-contractor orders. Third parties to take their own site measurements. Site boundaries are indicative only and are subject to confirmation with land registry. A party wall surveyor should be consulted to ascertain whether adjoining owners are notifiable. On planning drawings, all structural beams, openings, lintels and any other bearings are indicative and are subject to review from a structural engineer. All drawings are subject to onsite inspection.

Drawing No SP - 02 Date Issued				Revision Notes			North			
								Me	eters at 1:10	 00 - A3
)	1	2	3	4	5	6	7	8	9	1

