

## **Project Address** Glenelg Road, SW2

Client JΜ

**Drawing Title** Proposed Rear Elevation

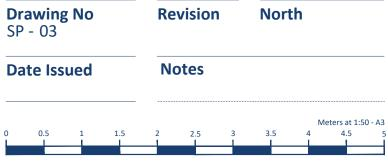
### Drawn JM

Checked

Approved

### Disclaimer

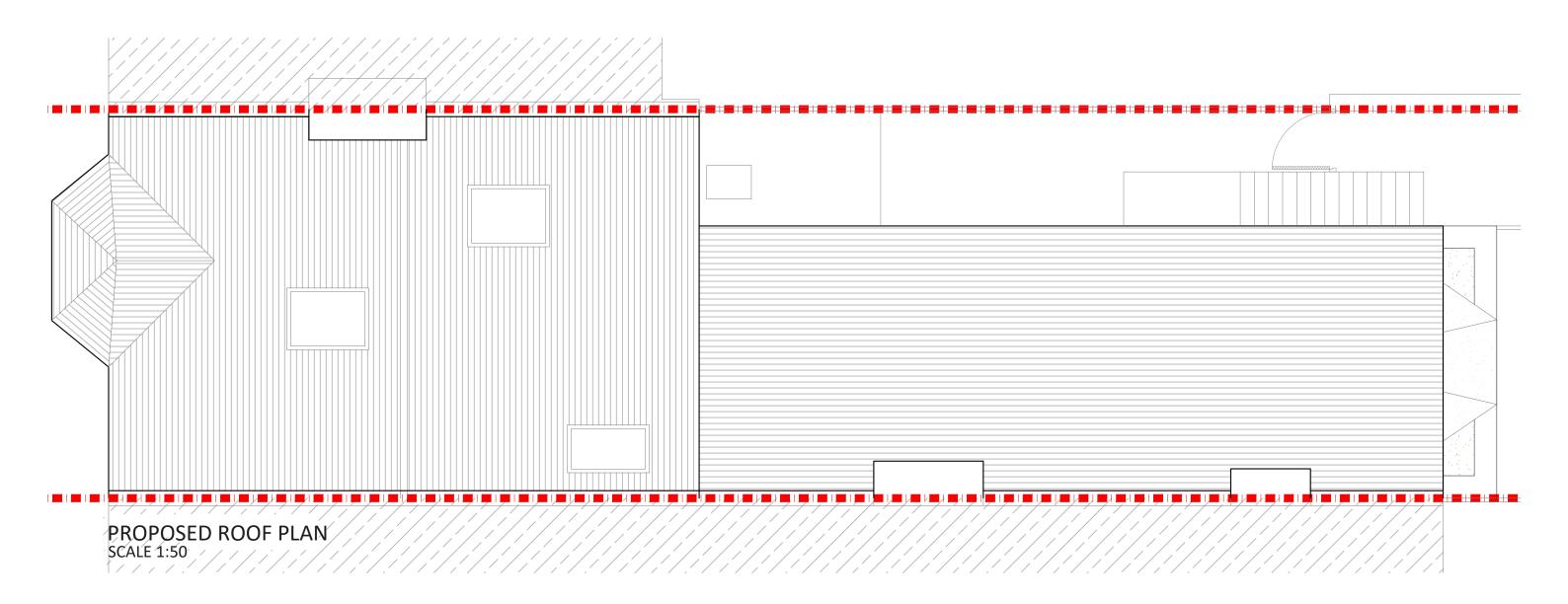
Drawings to be read in conjunction with the relevant drawing and specification. Figured dimensions only. Dimensions should not be relied upon for the purposes of ordering material or placing sub-contractor orders. Third parties to take their own site measurements. Site boundaries are indicative only and are subject to confirmation with land registry. A party wall surveyor should be consulted to ascertain whether adjoining owners are notifiable. On planning drawings, all structural beams, openings, lintels and any other bearings are indicative and are subject to review from a structural engineer. All drawings are subject to onsite inspection.



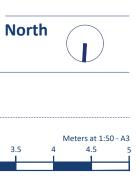
# buildteam **Extension Specialists**

Phone 0207 495 6561

<sub>Email</sub> hello@buildteam.com Online Office www.buildteam.com 342 Clapham Rd, SW9 9AJ







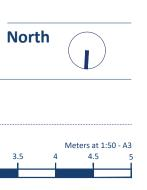
# buildteam Extension Specialists

Phone 0207 495 6561

<sub>Email</sub> hello@buildteam.com Online Office www.buildteam.com 342 Clapham Rd, SW9 9AJ



Project Address Glenelg Road, SW2 Client J M	Drawn JM	Drawings to be read in conjunction with the relevant drawing and specification. Figured dimensions only. Dimensions should not be relied upon for the purposes of ordering material or placing	Drawing No SP - 05	Revision		
	Checked		Date Issued	Note	Notes	
Drawing Title Proposed Ground Floor Plan	Approved		0 0.5 1	1.5	2 2.	5



# buildteam Extension Specialists

Phone 0207 495 6561

<sub>Email</sub> hello@buildteam.com Online Office www.buildteam.com 342 Clapham Rd, SW9 9AJ